

How to apply for a permit

Your step-by-step guide



Non-University email address only

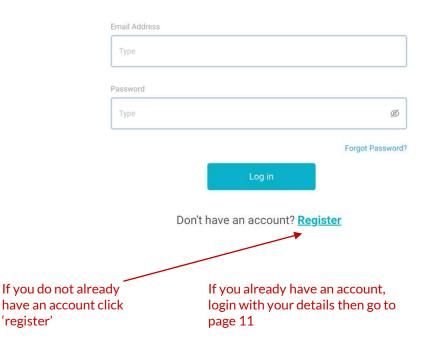






Please go to <u>www.nexusplatform.co.uk</u>

Login to NexusPlatform







Fill in all of your details, agree to the terms and conditions and click 'continue'

Register With NexusPlatform

	Title*	First Name*		Last Name*	
Ø	Mr	▼ Test		Tester	
Profile Picture		N	1ake sure you drop t	the 0 from the beginning of	your mobile number
Email Address*			Mobile Phone Number*		
info@ •••••	u.co.uk		+44	•••••	
Password*			Confirm Password*		
		Ø			Ø
✓ I agree to Te	rms and Conditions	✓ You need to scrol before being able		pottom of the terms and co	onditions pop up
		Co	ontinue		
		C	ancel		





Once submitted you will see the below message. **NOTE** you will be sent a verification email. In order to confirm your account registration you **must** click on the link.

Please check your junk box!

Welcome, Mr Test Tester

A verification link has been sent to your email address.

You may need to login again if you are trying to verify your details from another device. If you have not received the link please click <u>here.</u>





The email will look like this:

Hello Mr Test Tester,	Click this link in your
Follow this link to verify your email address.	email
https://gn.stg.nexusplatform.co.uk?mode=verifyEmail&oobCode=M-Op_t8ix55Dm-ZAgvsnep2-GgTQn- wk0UyAGP6-b1zQAAAF-5IAPtg&apiKey=AIzaSyCfvC-Scof4AgPTaBdpnihpujuLWZ1Kejo⟨=en	
If you didn't ask to verify this address, you can ignore this email.	
Thanks,	
Your NexusPlatform team	

Once you click the link you will see this message confirming that you have verified your email



Email address successfully verified.





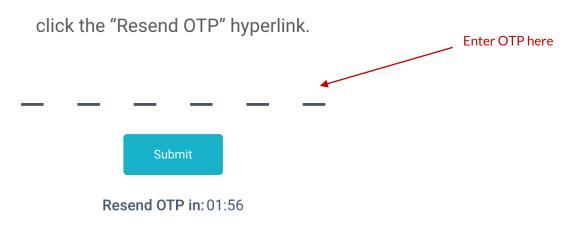


Once you have verified your email address, you will then be required to verify your mobile phone number. A OTP (One Time Passcode) will be sent via SMS to your registered mobile phone number.

Hello Mr Test Tester

Please do not leave or refresh this page.

Please enter the OTP received on your registered mobile number or

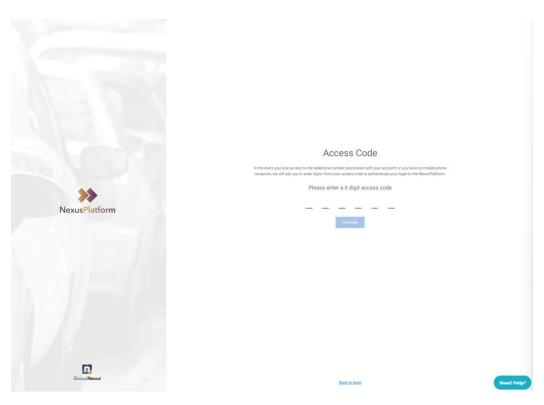






Next, you will need to create an "Access Code".

This must be 6-digits personal to you. In the event you lose access to your mobile phone, this will allow you to access your account.







You will be asked to enter an "Invitation Code", this code will grant you access to the section of the Platform applicable to you

Please use "Invitation Code" most relevant to you:

Staff: DHZH67J Affiliate/Contractor: LEDT9B7 Student: 0ZMHO1N



Hello, Test Tester

Please enter your Invitation Code. In order to access the NexusPlatform you should have been provided with an Invitation Code.







You can now fill out your application form and submit it for approval

					G.
O Personal Details	Vehicle Details	0		Declaration	Review Application
Personal Details					
Tate* Title*	•	First Name* First Name*	Last Na	ame* Name*	
Are you a Blue Badge Holder?* Yes Evidence may be required prior to application approval	No	Building Number/Name* Building Number/Name*		s Line 1* ress Line 1*	
Address Line 2 Address Line 2		Town*	County		
Postcode* Postcode*		Country* Country*		ed Email Address* erred Email Address*	

\frown	Alterr	natively, select the ho	ome button (NexusP	latform Icon) to view	your permits		
Bermit Manage	ment			٩		+ Invitation Code	\$
Permits 1	Applications 0	Requests 0					
Permit Holder	VRM	Blue Badge	Status	Start 👙	Renewed Count $\ \ \diamondsuit$	Expire 🔶	
	A13478	No	Active	26/07/2023	0 Times	26/07/2028	



How to end your permit

Your step-by-step guide








To end your permit, you will need to submit a request to your site administrator, this can be done via NexusPlatform





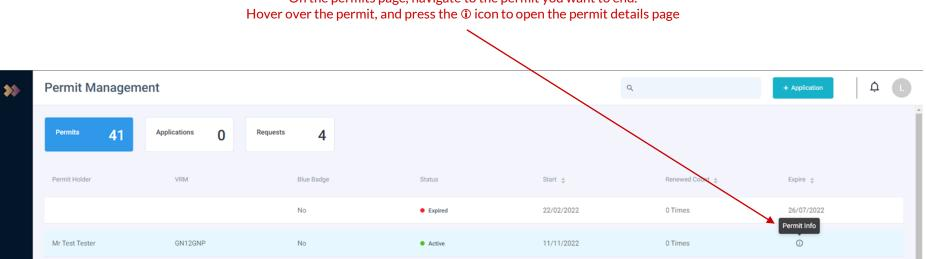
Welcome to NexusPlatform

The NexusPlatform brings together industry leading technology and expertise in the parking sector, that benefit both clients and motorists. The platform primarily focuses on enabling users extensive functionality for parking management, enforcement and security. Alongside providing the ability for precise facility management ranging from an entire Estate down to individual cameras and devices. The NexusPlatform will also utilise the feed from ANPR cameras to provide greater insight into vehicle data and customer behaviour.

Manage Profile







On the permits page, navigate to the permit you want to end.





Once on the permit details page, you need to select "Submit Change Request"

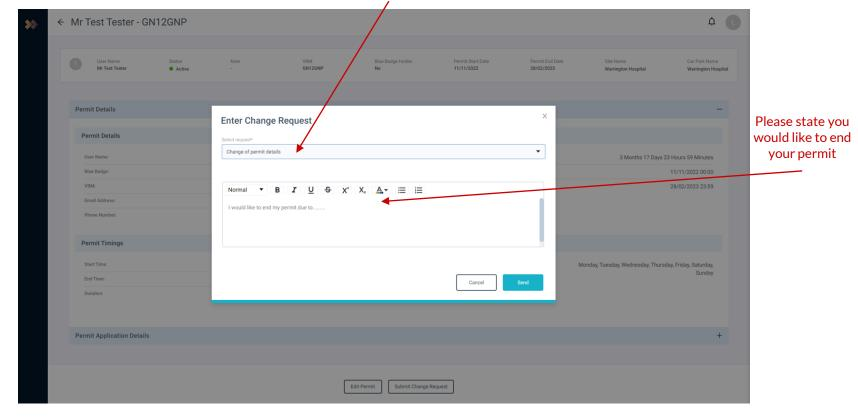
÷	Mr Tes	t Tester - GN1	2GNP									Ć	¢ (
		ser Name Ir Test Tester	Status Active	Note -	VRM GN12GNP	Blue B: No	dge Ho	lder	Permit Start Date 11/11/2022	Permit End Date 28/02/2023	Site Name	Car Park Nar	ime
	Permit D	etails											-
	Permit	Details						Permit Duratio	n				
	User Na	me:				Mr Test Tester		Duration:			3 Months 17 Days	23 Hours 59 Minutes	s
	Blue Ba	dge:				No	_	Start Date & Time	n.			11/11/2022 00:00	0
	VRM:					GN12GNP		End Date & Time:				28/02/2023 23:59	9
	Email A Phone N												
	Permit	Timings						Active On					
	Start Tir	me:				00:00		Days:			Monday, Tuesday, Wednesday, Thu	sday, Friday, Saturday, Sunday	
	End Tim					23:59						,	,
	Duration	r.				0							
	Permit A	pplication Details											+
						Edit Permit	Subr	mit Change Request	Г				





At this point, you will select the reason for your change request.



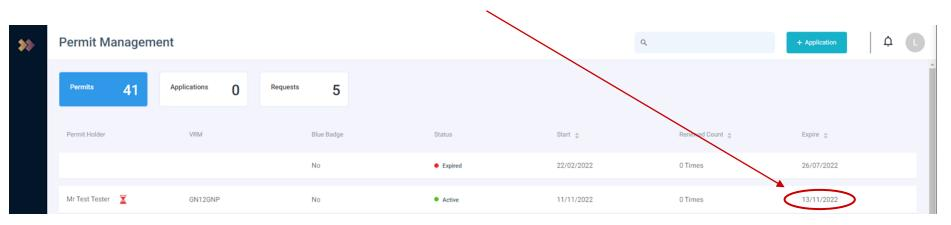






Once your request has been actioned, you will be notified via your registered email address.

When logging into your account, you should see the end date on the permit has been changed





How to change your permit details

Your step-by-step guide







If you need to make changes to your permit, you can do this by accessing your NexusPlatform account.



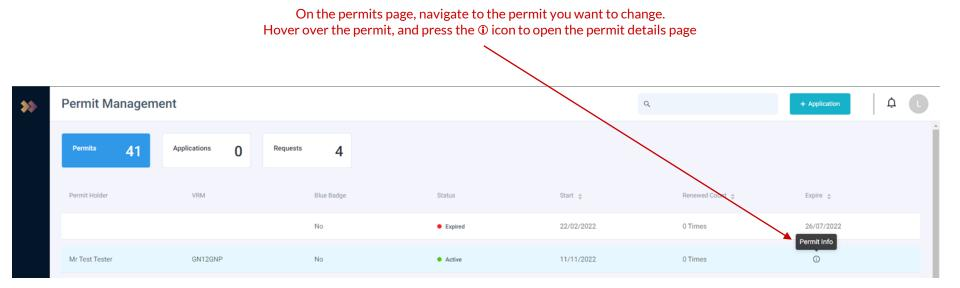
Welcome to NexusPlatform

The NexusPlatform brings together industry leading technology and expertise in the parking sector, that benefit both clients and motorists. The platform primarily focuses on enabling users extensive functionality for parking management, enforcement and security. Alongside providing the ability for precise facility management ranging from an entire Estate down to individual cameras and devices. The NexusPlatform will also utilise the feed from ANPR cameras to provide greater insight into vehicle data and customer behaviour.

Manage Profile











Once on the permit details page, you need to select "Edit Permit"

*	← Mr	Test Tester - GN	12GNP								¢	C
	Ø	User Name Mr Test Tester	Status Active	Note -	VRM GN12GNP	Biue Bady No	ge Holder	Permit Start Date 11/11/2022	Permit End Date 28/02/2023	Site Name	Car Park Name	
	Pe	rmit Details										-
		Permit Details					Permit Duratio	n				
		User Name:				Mr Test Tester	Duration:			3 Months 17	Days 23 Hours 59 Minutes	
		Blue Badge:				No	Start Date & Time	e:			11/11/2022 00:00	
		VRM:				GN12GNP	End Date & Time				28/02/2023 23:59	
		Email Address: Phone Number:										
	1	Permit Timings					Active On					
		Start Time: End Time:				00:00 23:59	Days:			Monday, Tuesday, Wednesday,	, Thursday, Friday, Saturday, Sunday	
		Duration:				0						
	Pe	rmit Application Details										+
						Edit Permit	Submit Change Request					





From here, you can proceed to update the name and telephone number connected to the permit.

If you need to update the vehicle registration, please select change vehicle

User Name: Biter Basige: VEX: VEX: VEX: VEX: Charlop Vehicle Details* Vex: Vex: Charlop Vehicle	Car Park Warrings Days 23 Hours 59 Minu
Permit Details Tele* Permit Details Tele* Tele* </th <th>Days 23 Hours 59 Minu</th>	Days 23 Hours 59 Minu
Permit Details Mr Test Tester Elue Badge Permit Details Mobile Plone Number +44	Days 23 Hours 59 Minu
Permit Details User Name: Bike Badge: VRM: Email Address Mobile Pinne Number 44 VRM: Email Address VRM: Email Address Change Vehicle Colour#	Days 23 Hours 59 Minu
Permit Details +44 2 0 User Name:	Days 23 Hours 59 Minu
User Name: +44 2 D Blue Badge: Vehicle Details* Change Vehicle VRM: VEM* Model* Email Address: VEM* Model*	Days 23 Hours 59 Minu
Blue Badge: Vehicle Details* Change Vehicle	Days 23 Hours 59 Minu
VRM: Email Address: VRM* Make* Model* Colour*	
VRM: VRM* Model* Colour* Email Address:	11/11/2022 00
Email Address:	13/11/2022 23
GN12GNP Ford Ford Focus Grey	
Phone Number:	
Permit Timings Permit Duration*	
Start Time: Years Months Days Hours Minutes	Thursday, Friday, Satur
0 0 2 23 59 60, 1	Sun
Duration: Start Date* Start Time* End Date End Time	
11-11-2022 💾 00.00 O 13-11-2022 💾 23.59 O	
Permit Application Permit Timinas*	
Permit Application Permit Timings*	

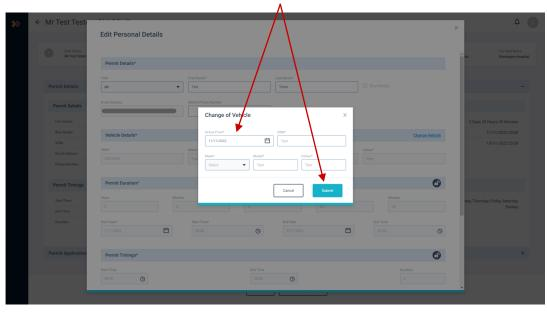




Once you have selected 'Change Vehicle', you need to enter the date of the change, new registration and the make, model & colour of the vehicle.

Please note, if you need to update your vehicle details, you must update them on the day of the change, or latest the day after. (i.e. you begin travelling to site in a new vehicle on the 11/11/2022, you must update the permit by 12/11/2022)

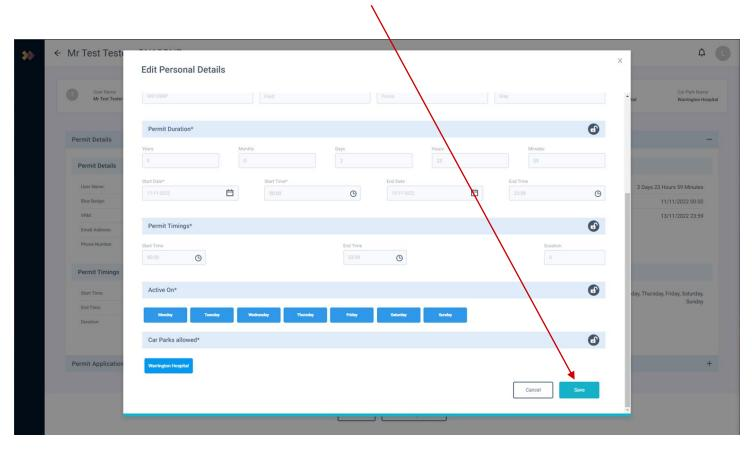
Once you have entered the details, please press 'Submit'







Once you have completed the required changes, you must press 'Save'





How to change your account details

Your step-by-step guide



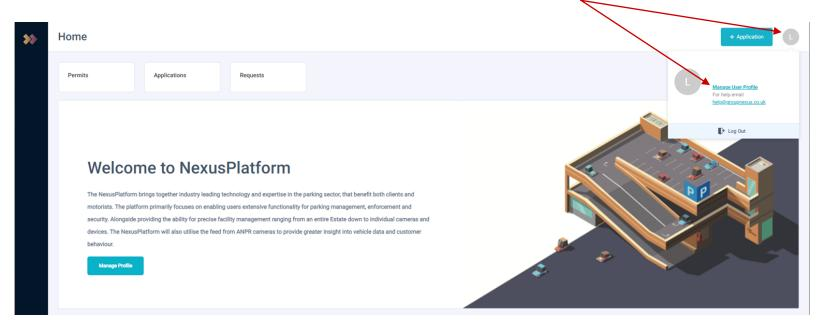




If you need to make changes to your account details, you can do this by accessing NexusPlatform.

Upon logging in to NexusPlatform, you will need to navigate to the user profile section.

Press the initial at the top right of the page, then press 'Manage User Profile'







From here, you need to select the 'Edit' option

					\mathbf{i}			
>>	My Profile					٩		↓ ¢ t
	User Profile	Features and Permissions						
	Profile Details				\sim			
						\backslash		
			Title	First Name	Last Name			
			Email Address		Mobile Phone Number			
					+44]	
						Reset Password Edit]	





Once in you pressed 'Edit' you can change your First Name, Last Name. Title and Mobile Phone Number.



					\sim		
>	My Profile					٩	1 ¢ C
	User Profile	Features and Permissions					
	Profile Details						
			Title Mr Email Address	First Name Test	Last Name Tester Mobile Phone Number +44 7777111222	Cancel Update	
			You ne		er the relevant country code. U gdom is '+44'	Inited	
			Please		ne Mobile Phone Number, a one equired for verification.	e-time-	